

Fabric Shade DUAL SHADE - ROMAN | ROLLER



DUAL SHADE - ROMAN I ROLLER

An independently-operated rollershade mounted behind a fabric roman shade, on a shared headrail, provides flexible sunlight and privacy control. Rollershades are offered in a range of weaves and opacities giving you flexibility to control your environment.

DETAILS

- · Shades crafted to chosen style specifications and method of operation
- \cdot Fabric wrapped wood headrail. Window casement requirement dependent on fabric selection, shade size and methods of operation
- \cdot 6"L rear valance made from roman shade fabric. Some motors require 8"L
- · Rollershades under 72"W are pre-attached to the headrail
- · Illustrations below depict the most common configurations. For others, including automation support contact H&F

DESIGN CONSIDERATIONS

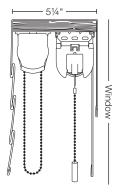
- \cdot For ease of installation, shades wider than 96" need to be ordered as separate shades rather than as a Dual Shade
- · Not recommended for outside mount due to projection. Order as separate inside mount roller and outside mount roman shades



Fabric Roman | Performance Rollershade with Automation


OLD STYLE 4" Window

Cordlock | Newton

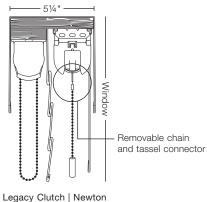


Legacy Clutch | Newton

TRADITIONAL STYLE



Cordlock | Newton



Roman with Cordlock | Roller with Newton Other configurations available, contact H&F

Size Limitations

LEGACY CLUTCH

Min. Width: 15" Max. Width: 96" Max. Length: 84" if over contact H&F

ULTRA CLUTCH

Min. Width: 36" if under contact H&F Max. Width: 96" Max. Length: 84" if over contact H&F

NEWTON

Min. Width: 241/4"
Max. Width: 96"
Max. Length: 84"
if over contact H&F

To finish specifying your Fabric Shades, and complete your worksheet, follow this step-by-step process in the <u>Style Guide</u>:

1 SELECT SHADE STYLE

You're on your way

2 REVIEW SIDE RETURNS & BRACKETS

Options available to conceal componentry

3 SELECT METHOD OF OPERATION

Cordlock | Clutch | Newton | Automation

4 SELECT PRIVACY & SUN CONTROL

Privacy Liner | Dual Shade

5 SELECT UPGRADES

Shade embellishments | Challenging Installations

For assistance with specifying or ordering please contact your local representative showroom or H&F.